Theory Fun 1A Information & Sample Pages

Ideal for private or class instruction Effective with ALL method series Ages 4 to 12 A look and see approach for easy use Games create a play-like atmosphere to attract all types of students Topics include: The Piano ✓ Music Alphabet Sound The Piano Keyboard The Music Staff Music **Note Names** Melody Pitch and direction Note Values: quarter, half, dotted half, and whole Rhythm Rests: quarter, half and Musical shape whole **Finger Numbers** Time Signatures: 2/4; 3/4; 4/4 Children are accompanied through the book by an appealing mouse called Max Activities include: Colouring Mazes Fill in the blanks **Matching Games** Word Searches **Puzzles** Attractive artwork Large print

Clear visual cues

THE NEW LEILA FLETCHER LIBRARY

PEDAGOGICALLY SOUND MUSIC INSTRUCTION FOR YOUNG STUDENTS

THEORY FUN BOOK 1A

A PAGE A DAY OF MUSICAL ACTIVITIES & THEORY FOR VERY BEGINNERS

BY JOYCE OLIVER

WITH UPDATES BY DEBRA WANLESS

CONTENTS

The Piano	3
Sound	4
Music	5
Melody	6
Pitch	7
Rhythm	8
Shape	9
Number Your Fingers	10
Musical Alphabet	11
Find a Word Puzzle	12
The Piano Keyboard	13
Follow the Keyboard Highway	14
Keyboard Puzzles	15
The Music Staff	17
Note Letter Names	18
Note Values	21
Travel Through the Musical Maze	23
Haydn's Surprise Symphony	24
Rests	25
Time Signatures	26
Fill in the Blanks	27
Match Game Fun	28
Quiz	29

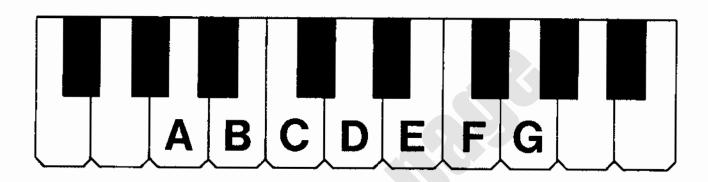
ISBN 0-9219665-74-5

Copyright © 2001 by Mayfair Montgomery Publishing 203 - 2600 John Street, Markham Ontario Canada L3R 3W3 All Rights Reserved. Printed in Canada International Copyright Secured.

RESPECT COPYRIGHT

Music Alphabet

The MUSIC ALPHABET has seven letters - A, B, C, D, E, F, G. These letters are used as names for the WHITE keys on the piano keyboard.

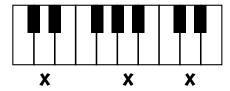


- How many letters are there in the music alphabet?______
- 2. When you go up the music alphabet you go up the piano keyboard to the right. Write the music alphabet going up starting on **A**.
- 3. When you go down the music alphabet you go down the piano keyboard to the left. Write the music alphabet going backwards starting on **G**.

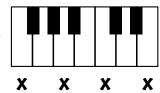
Keyboard Puzzles

Print in the missing word by naming the notes on the keyboard:

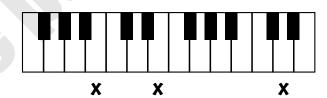




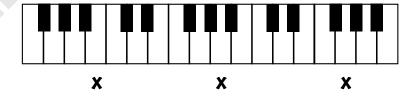
2. Put a smile on your _ _ _ .



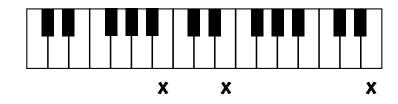
3. My new _ _ _ is nice .



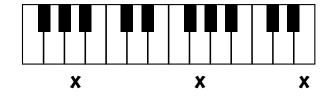
4. I carried the grocery _ _ _



5. A _ _ _ stung me.

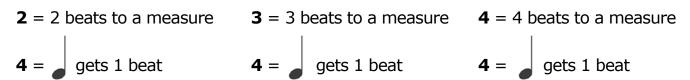


6. What is your _ _ _ ?



Time Signatures

In your piece of music you will find two numbers right after the treble and the bass clef. The **TOP NUMBER** tells you the number of beats in each measure. The **BOTTOM NUMBER** tells you the kind of note that gets 1 beat.





Exercise:

Put in all the **missing bar lines** in this short song: (remember to check the time signature)

A Song With No Bar Lines

